

31st Annual State Construction Conference

March 22nd, 2012

SCO Inspections "Typical Observations"

- Construction Management Section -

Construction Management Section:

Todd Manning, PE - Interim Assistant Director

Joe Baden, PE

Clyde Carl

Doug Edwards

Kernel Green

Kenny Hunt

Steve Lipke

Tim Norman

Gary Rogers

Jerry Rogers

Tom Roberts

Armin Wallner

Ross Wood

Construction Management Section:



STATE CONSTRUCTION OFFICE

NCDOA Home | NCDOA Agencies and Commissions | Office of the Governor | NC.gov | JobsNOW | Privacy Policy

NCDOA Home

SCO Home

State Construction Manual

Forms and Documents

Reports

Services

SCO Conference

SBC Information

Frank B. Turner Award

Links

Contact Us

NCDOA Home: State Construction Office

Welcome to the State Construction Office



The purpose of the State Construction Office is to provide professional architectural and engineering services and management leadership to state agencies. This office carries out its responsibility by (1) processing cost estimates and contracts relating to construction or renovation of state buildings; (2) review and approval of all plans and specifications for the construction or renovation of state buildings; (3) supervision of the letting of all contracts for the design, construction or renovation of state buildings;

pentance of all work done and materials used in the Idings; (5) conducting assessments of state 6) providing administrative and technical

ate Building Commission. These services protect the interest of

Follow us:







Quick Links

31st Annual State Construction Conference -March 22 2012

- To view the agenda, click here, (pdf)
- To register by mail, click here. (pdf)
- To register online, click here, (url)
- To view HUB Expo information, click here, (pdf)

InterScope (Agencies, Designers, Contractors)

VendorLink (Interactive Purchasing System)

Purpose:

Provide examples so everyone is more informed and aware of deficiencies found during site visits and inspections.

Disclaimer:

The following pictures/examples are not intended to find fault with any individual, design firm or contractor and are only presented for information to provide awareness of common deficiencies found during courtesy site visits and final inspections.

Topics:

- Building Envelope
- Building Interior
- Steel
- Egress Paths

Topics (cont'd):

- Mechanical Systems
- Sprinkler Systems
- Fire Alarm Devices
- Electrical Systems

Masonry
(Protection from mortar bridging)





Masonry (Flashing)







Roof

(Protection of Roof Membrane from Construction Debris)





Roof (Sealant)



Roof (Sealants)



Missing Termination Bar and Sealant

Missing Backer Rod and Sealant

Missing Backer Rod and Sealant

Roof (Sealants)






Roof (Flashing)

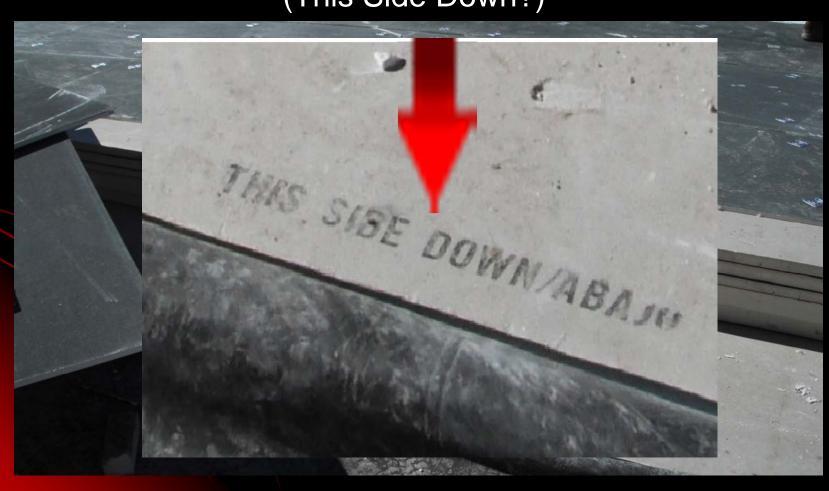




Roof
(Does Termination Bar Seal End from Infiltration?)



Roof (This Side Down?)



Roof (Patches)



Roof
(Proper Size of Vent Cones)







Windows
(Sealing Window Openings)



Windows
(Sealing Window Openings)



Windows
(Sealing Window Openings)



Curtainwall (ASTM Leak Test)





Doors
(Sealing Openings)




Building Site

Roadways (Elevations/Drainage)



Building Site

Equipment Pads (Support/Rodents)



Building Materials

Stored Materials (Properly Stored?)





Building Interior

Protection of Sheetrock (Water Damage/Potential Mold)



Building Steel

Steel (Fireproofing)





Stairwells

(Protection of the rated membrane)





Stairwells

(Protection of the rated membrane)





Stairwells

(Protection of the rated membrane)





Stairwells (Protection of the rated membrane)




Exit Signs (Locations)





Exit Signs
(Locations – Signage Blocked)



Exterior Lighting
(Two Bulbs Required on Emergency Power)



Interior

Rated Walls (Protection of Openings)





Rated Walls

(Do Not Compromise the Membrane)




Rated Walls (Do Not Compromise the Membrane)



Rated Walls (Protect all Openings)



Rated Walls (Protect all Openings)





Rated Walls (Protect all Openings)



Protection of Interior Walls (Back Splash to Protect Drywall)



Fire Dampers
(Unable to Close Properly)



Fire Dampers (Rated Wall)





Duct Detectors (Access Doors ?)




Mechanical Equipment Supports (???)



Mechanical Ductwork Support (???)



Mechanical Ductwork Support (Restricted Air Flow)



Plumbing


(Dissimilar Metals)



Air Handling Unit (Filters)



Air Handling Unit



Mechanical Piping

(Welds)





Mechanical Piping/Valves (Storage/Protection)









Fire Pumps
(Flushing/Start-up Strainers/Pipe Debris)





Fire Pump Controllers

(Clearance/ Height)



Flex Head Hoses
(Corrugated Hoses not allowed per Guidelines)






Flex Head Hoses

(Braid Hoses can be damaged during installation)





Inspector Test Locations (Accessible)





Inspector Test Locations (Accessible)






Fire Protection Piping (Protection)



Fire Protection Piping (Protection – Bollards?)



Fire Alarm Devices
(Smoke Detectors minimum 3 ft. from air distribution)
(Pull stations shall be red)







Fire Alarm Devices (Smoke Detector Covers)



Fire Alarm Devices
(Notification Appliance Settings)



Fire Alarm Systems (Fire Alarm Wiring)





Conduit (Supports)



Conduit (Connections)






Conduit

(Connections)






Conduit (Routing)





Conduit (Routing)



Conduit (Supports)




Conduit (Supports)







Conduit (Supports)



Conduit
(Expansion Couplings Required at Expansion Joints)



Conduit (Expansion Couplings Required at Expansion Joints)





Exit Signage (Signage installed without proper backing)




Conduit
(Protection of Infrastructure)



Conduit
(Protection of Infrastructure)



Equipment (Protection of Equipment)



Equipment (Equipment Access)





Equipment

(Un-Mounted Electric Heater in Water - Shock Hazard?)



Conduit
(Equipment terminations)





Exterior Electrical Devices (Water Tight?)





Exterior Electrical Devices

(Water Tight?)



Exterior Electrical Conduit

(Electrical Metallic Tubing - EMT?)





Wiring (Separation of Cabling)







Wiring
(Color Coding Designation Confusing 120V or 277V?)




Wiring (Grounding/Bonding?)



Wiring
(Strap Does not Bond XO)



Wiring (XO Missing Bonding Jumper)




Wiring (XO Missing Bonding Jumper)




Transformer


(Fire Hazard – Instruction Manual on top of Coils)




Wiring (Bonding Jumper Size?)



Wiring (Loose?)




Wiring
(Open Boxes – Box Fill)





Wiring
(Data Cabling - Support)





Irony

I think the training is complete

Thank you!

Questions?
Todd Manning, P.E.
todd.manning@doa.nc.gov
(919) 807-4100
http://www.nc-sco.com/

31st Annual State Construction Conference

LUNCH BLESSING

