# INTERSCOPE + TRAINING

STATE CONSTRUCTION OFFICE

LEAANNE HAHNEL



# AS A COURTESY TO OTHERS, **PLEASE SILENCE SILENCE YOUR PHONE**

AND MOBILE DEVICES




## EVP ELECTRONIC VENDOR PORTAL



### EVP ELECTRONIC VENDOR PORTAL

Where vendors register to do business with the State of North Carolina



# Consolidation of IPS and E-Procurement

# WHAT IS IPS

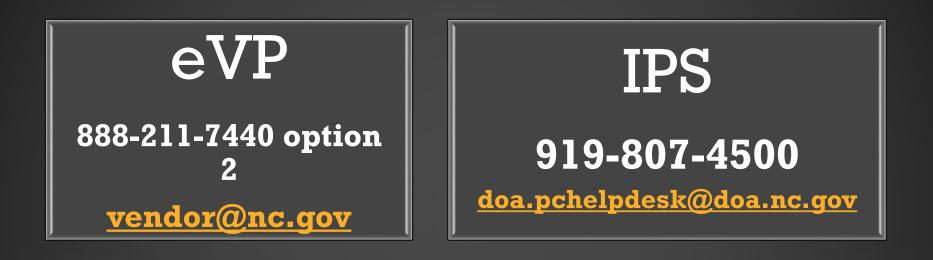
### IPS

• Interactive Purchasing System Must be registered in IPS to be in Interscope Free email notifications for bidding opportunities

# IPS advertises solicitations from

- all state agencies
- Community colleges
- Universities
- Public schools
- Some local governments

### **CONTACT INFORMATION**



HUB

919-807-2330

Huboffice.doa@doa.nc.gov

# INTERSCOPE

919-807-4109

interscope@doa.nc.gov

### **EVP RESOURCES**

### http://eprocurement.nc.gov/Training/Vendor\_Training.html

STATE - AN	ATH CAROLA		
A LOS QUAN VIDON			Buyer Vendor User Training Contact Us
NC E-Procurement Home		Training Matari	iala
Buyer Login	>>	Training Materi	ais
Vendor Login Vendor eQuote Login	*	NC E-Procurement offers a vari check back for the latest informa	ety of training options. These materials will be updated periodically; be sure to ation.
User Training		Web-Based Training	Courses
Training Materials Buyer Job Aids Buyer Web-Based Traini Vendor Training eQuote Training Manual Archive Job Aids	-	The web-based training course: open the course. Please note th • You will need Adobe Fla if prompted.	, are provided below in Adobe Flash format. Click on the training course title to a following: Ish Player 10 or higher to view the training courses. Please allow the download are best viewed in either Internet Explorer or Mozilla Firefox. Google Chrome is
Frequently Asked Question	15	Course	Description
Training Sites NC E-Procurement eQuote		NC electronic Vendor Portal (eVP) Registration	This training is designed to show vendors how to register for the electronic Vendor Portal ( $eVP$ ). At the completion of the training, vendors will understand the steps required to complete the registration process.
Instructor Led Training		Managing Contacts	This training course will provide details about Contacts and their roles. Users will learn how to manage contacts within the NC eVP application.
Public Vendor Search State Term Contract Catalo Search	Þg	NC E-Procurement Billing Information	At completion of the training, users will become familiar with the NC E- Procurement billing process. The training will discuss how to review the Billing Information page, as well as how to view and download past invoices.
State Term Contracts Listir News & Events	ng	Searching for Registered Vendors	At completion of this training course, users will familiarize themselves with the public vendor search page. The training will discuss how to use the search fields and filters to search for registered vendors
Quick Links Division of Purchase & Contract		Updating electronic Vendor Portal (eVP) Account	At completion of this training, users will understand how to update eVP account information. Users will learn how to update profile information and security questions, change account password, and update the company name.
Office for Historically Underutilized Businesse State IT Procurement Of	ffice	Job Aids	л
Office of the State Contr	oller	The job aids are provided below	w in PDF Format. Click on the job aid title to open the file.
IPS - Vendor Link		Course	Description
		A Guide to NC electronic Vendor Portal Registration	This job aid is designed to show Vendors how to register for the NC electronic Vendor Portal (eVP). After reviewing this job aid, Vendors will understand the steps required to complete the registration process.
Get ADOBE® READER®	+	L	л — — — — — — — — — — — — — — — — — — —

ap | Contact Us | Privacy Policy | Operating

© 2009 State of North Carolina

# WHAT IS IPS

### IPS

• Interactive Purchasing System Must be registered in IPS to be in Interscope Free email notifications for bidding opportunities

# IPS advertises solicitations from

- all state agencies
- Community colleges
- Universities
- Public schools
- Some local governments

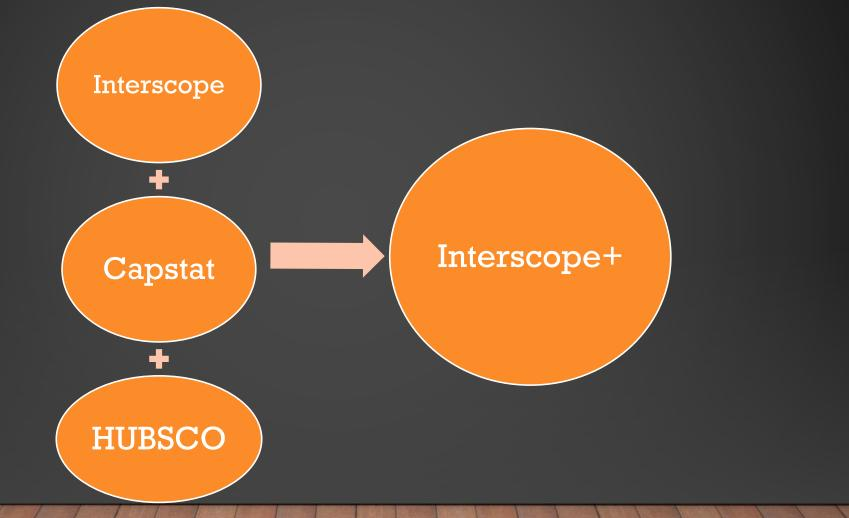
# WHY INTERSCOPE+ WAS CREATED

Interscope was originally created in 1999 for the State Construction Office to internally track Capital Projects

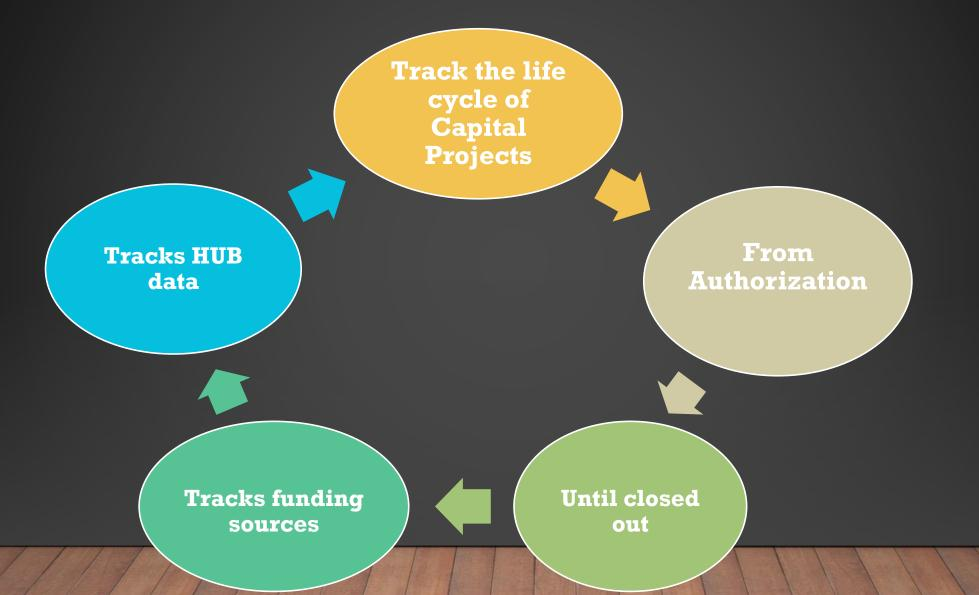
# WHY INTERSCOPE+ WAS CREATED

In 2012, the decision was made to create a state-wide Capital Project System that would be used by the Community College System, the University System, and all State Agencies.

# WHY INTERSCOPE+ WAS CREATED



# HOW WE USE INTERSCOPE+



# HOW WE USE INTERSCOPE+

It is not intended to be an accounting system.

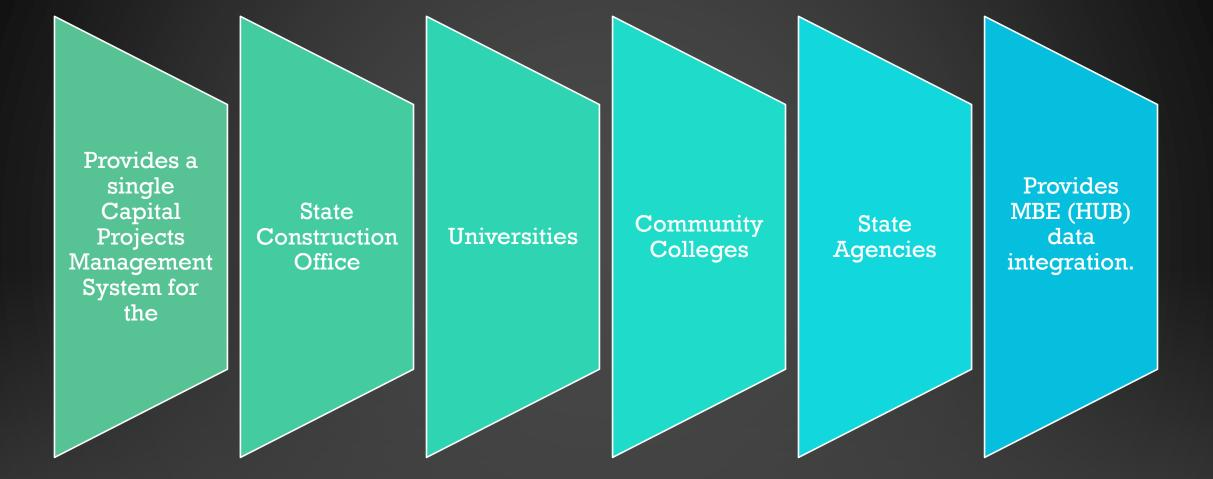
BUT- Has these features

> Code and Item Numbers

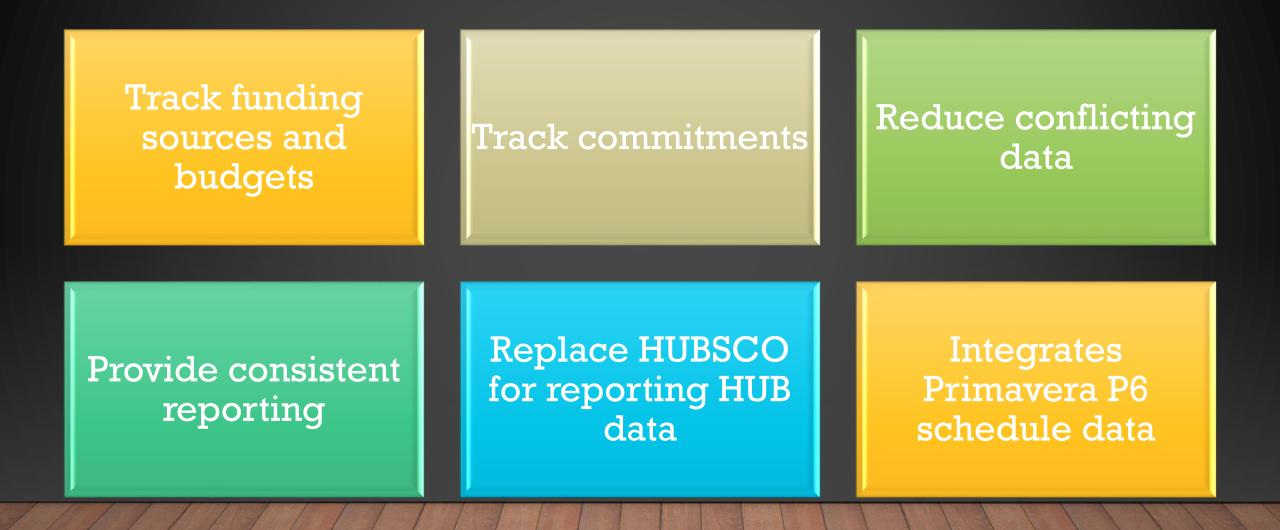
#### **Budgets**

- Contracts
- P6 Milestones linking
- HUB Information
- Optional detailed expenditure tracking is available.
- \*But not linked to NCAS.

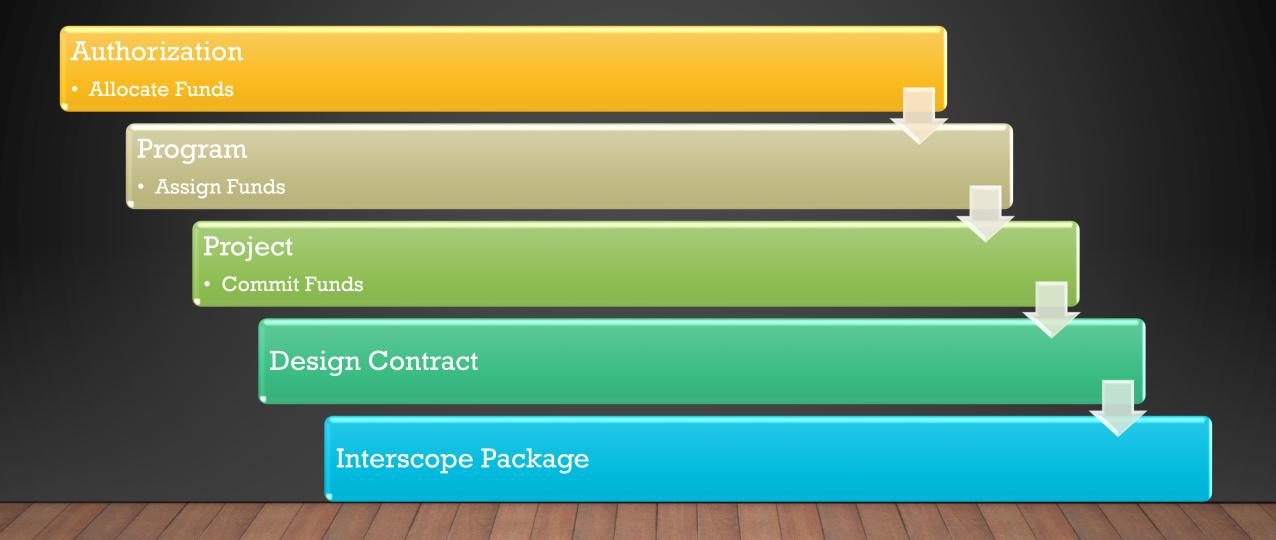
# WHAT CAN INTERSCOPE+ DO?



### WHAT CAN INTERSCOPE+ DO?

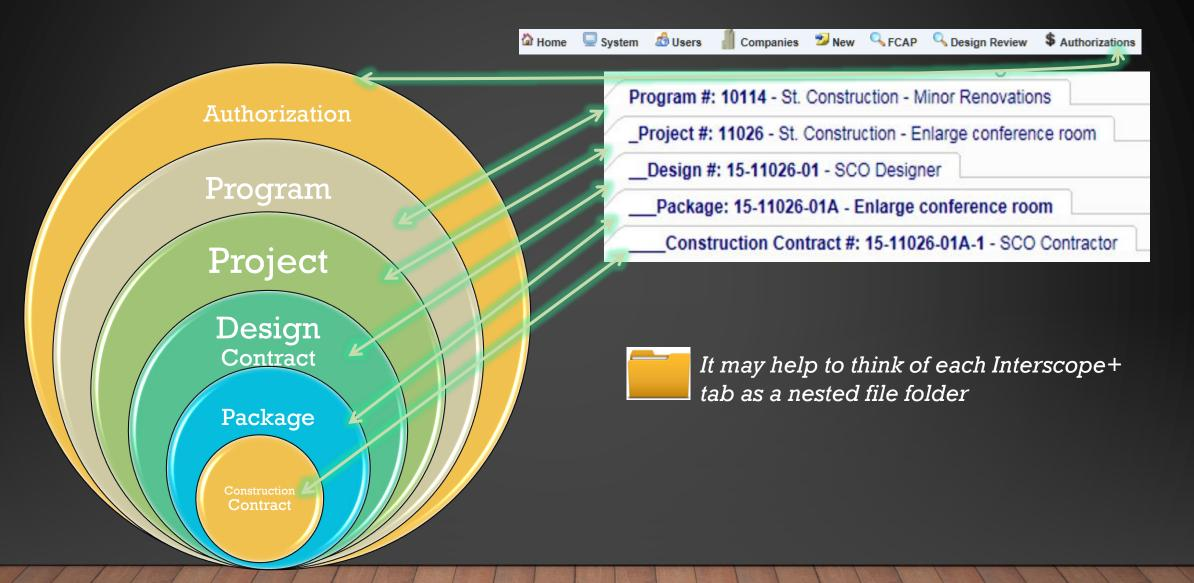


## HOW THE SYSTEM FUNCTIONS TYPICAL CAPITAL PROJECT FLOW



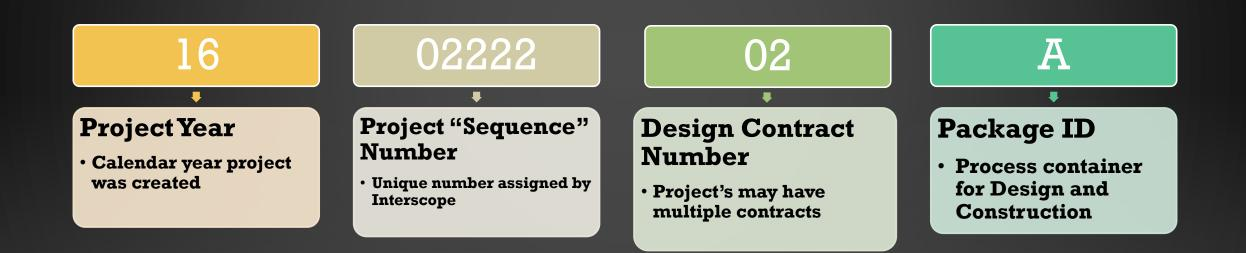
### HOW THE SYSTEM FUNCTIONS

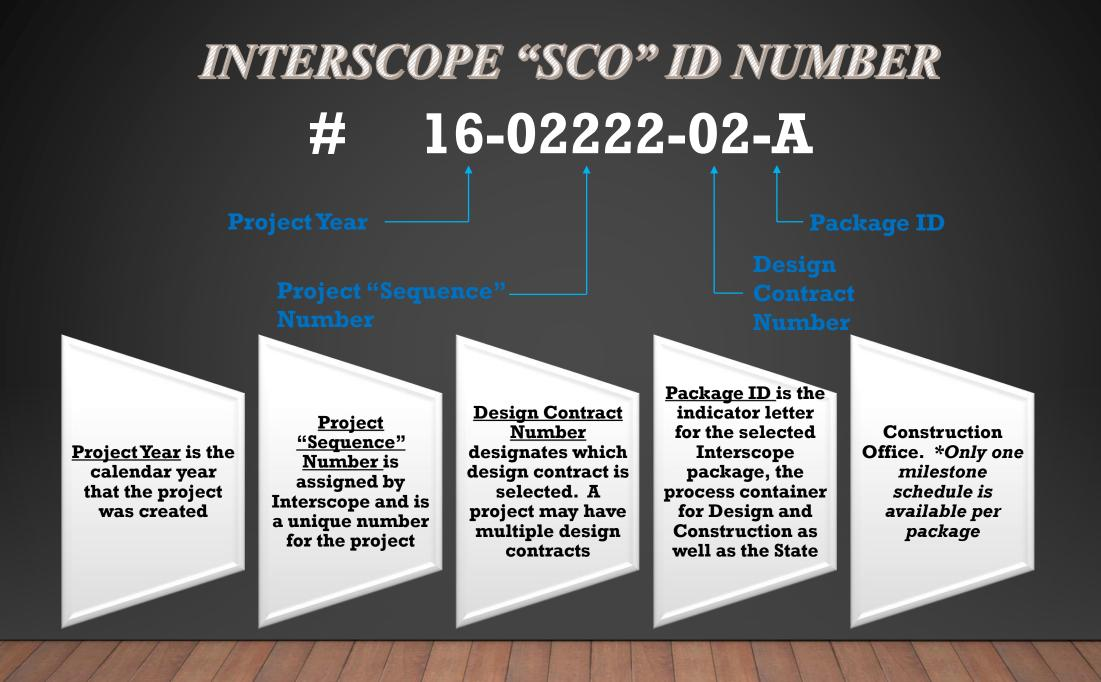
### TYPICAL CAPITAL PROJECT



# **INTERSCOPE "SCO" ID NUMBER**

The "full" ID number is gradually created





# **INTERSCOPE "SCO" ID NUMBER**

Please be sure you include the full SCO ID Number on your all of your documents.

For example: submittals, plans, correspondence and any documents

# **INTERSCOPE LOGON'S**



#### Welcome to InterScope+

#### Version: 2.2.B.4\_20170210

	Please Logon
User Name:	
Password:	

#### Logon

Download New Logon Request Form (Agencies) Download New Logon Request Form (Universities) Download New Logon Request Form (Community Colleges) Designer and Contractor New Logon Requests

#### Forgot Password or User Name

#### Please enter your Username and Password.


CONTACT ADMINISTRATOR Copyright © 2017 State of North Carolina :: State Construction Office Download logon request for Agencies


#### Download logon request for Universities

Download logon request for Community Colleges

Designer and Contractor logon requests


Forgot user name or password






# Allocate

Designating funds from an authorization to a program. All funds must be allocated to programs before the programs are active so that funds may be used for projects.




Amendment

A change to a design contract.




### Assign

Designating funds from a program for use in a project. Funds must be assigned to a project before they can be committed or obligated for contracts or other expenses.




# **Authorization**

Approval by the relevant State governing body(ies) (legislature, OSBM, UNC Board of Governors) or County to execute a project. It includes title, description/scope, amount, funding type (general fund, non-general fund, state debt, non-state debt, R&R, R&R debt), budget code, item, center, and date. Community Colleges may have authorizations approved by the County. Authorizations may be allocated to one or more Programs.



#### **Change Order**


A change to a construction contract, either to the dollar amount, duration or both. Electronic change orders are initiated by the Designer.



### Code

A 5 digit number that designates the funding authorization assigned by OSBM. The first digit is a 4, which signifies capital project. The second and third digit represents the authorized fiscal year. The last two digits indicate the state agency or UNC institution.

Community Colleges that are authorized funding by the County, a 5 digit number that does not start with 4 will be used.




# Construction

Represents the estimated cost of all construction contracts




Represents the estimated cost of construction contingency



### Commitment


A signed contract or Purchase Order for which the State or County is obligated to pay the stated amount.



# Design

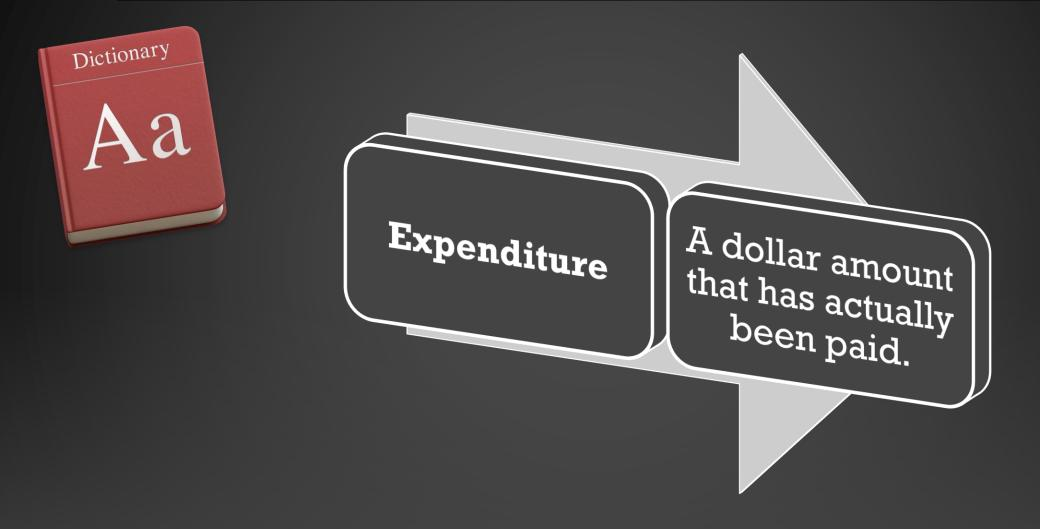
Represents the estimated cost of the design contract






### **Estimated Cost**


Total estimated cost of the project, broken down by category. Typically this would come from the State Construction Office OC-25 form or, for Community Colleges the NCCCS 3-1 Form.






# Interscope Package

A "process container" for a construction project within the Interscope+ system which provides a place to record detailed information captured during design review, bidding, award, and the construction administration phases of a construction project.



Item

A 3-digit number assigned by OSBM in combination with the code to form a unique identifier for an authorized capital project. Item numbers are assigned sequentially within each fiscal year.



## Milestone

Key date that is used to measure progress of a contract or project.


Non-Code-Item (HUB Only)

Dictionary

Aa


A type of project within Interscope+. When the HUB Only checkbox is used, the project will be created "without" a design contract. Think of HUB Only as Construction without a design agreement. This selection is used to report HUB data on small projects where a design agreement is not required that doesn't have code review.

Example: A painting project




### **NCAS Center**

A unique data item of up to 8 alphanumeric characters that identifies the financial account in the North Carolina Accounting System (NCAS) related to a capital code-item.



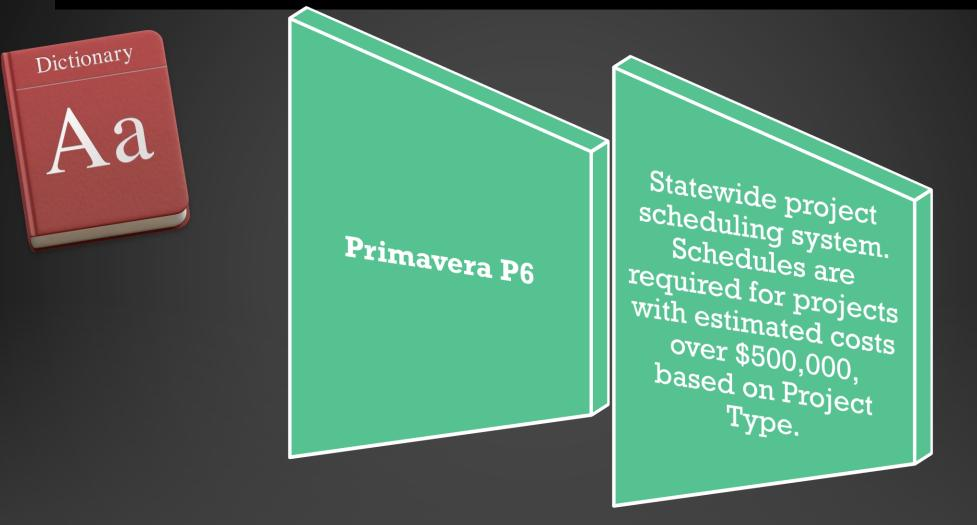
#### **Non-Code-Item Project**


A project that does not have, nor require, a capital code-item. These are typically small informal projects that are accomplished with local or operating funds, but recording HUB participation is required.



## Package

A "process container" for a construction project within the Interscope+ system which provides a place to record detailed information captured during design review, bidding, award, and the construction administration phases of a construction project.





# Program

A collection of one or more projects closely related by initial authorization, by the related nature of their execution, and/or having multiple funding sources for a single project. The program serves as a "bucket" for funds from different authorizations that can then be assigned to projects as needed. Program IDs are generated and assigned by the Interscope+ system.

Project

Dictionary

Free Aller

A project is typically any work requiring a design and construction contract, and may involve construction or involve construction or enovation of a single building or authorized in "R&R" funding. Difference of the system of the system involve construction or involve co Dictionary

a

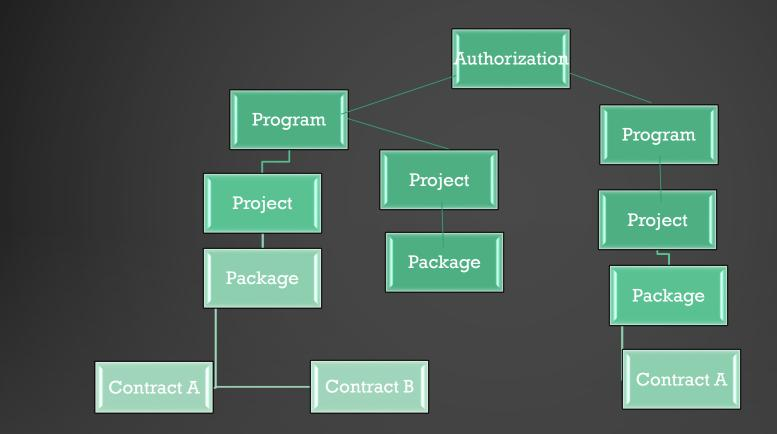
### DEFINITIONS AND TERMINOLOGY

## Project Type

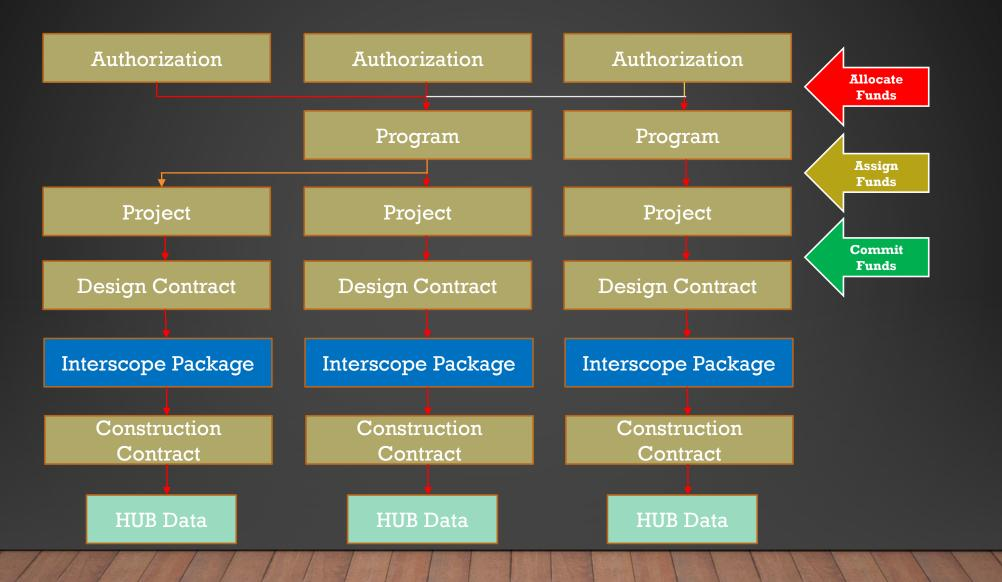
A designation based on agency/institution, dollar amount of project, funding type, and other factors that determines what oversight role SCO will exercise, such as managing design and construction contracts, reviews, etc. and the P6 schedule requirements.

There are different project types based on the department/agency, authorization, and dollar amount of the project.

### **INFORMATION HIERARCHY**



### Variations



### FUND SOURCE TYPES

There are 6 different sources of funds within Interscope+ system.

**General Fund**: Appropriated funds Non-General Fund: Receipts, grants, gifts, cash, County appropriated funds, etc.

State Debt: State Bonds, COPS, or Special Indebtedness Non-State Debt: Debt issued by the institutions, county, or entity other than the State of North Carolina

**R&R**: Funding for R&R from appropriations **R&R Debt:** Funding for R&R from State Debt, such as Special Indebtedness or COPS

## Project Types

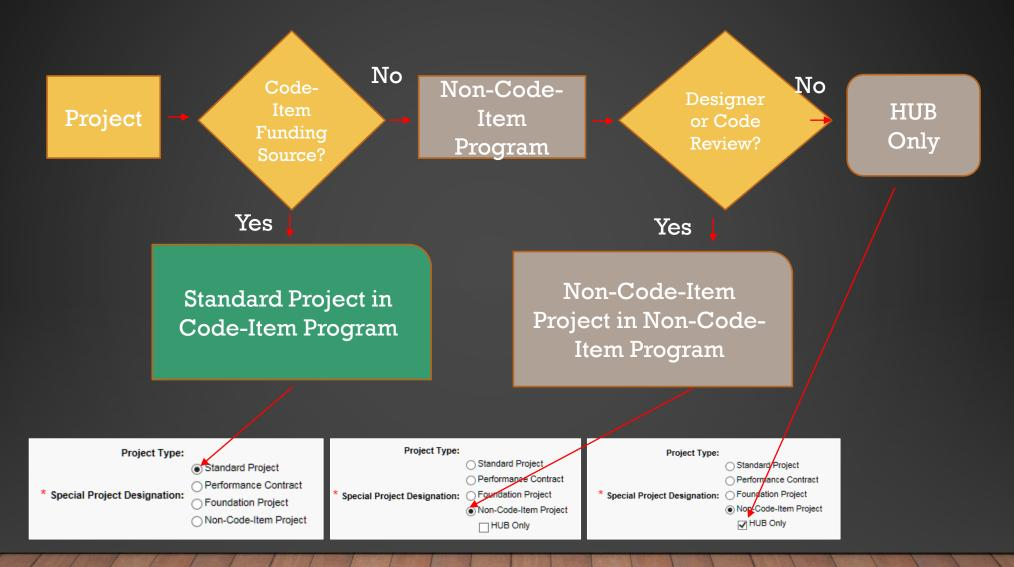
<u>Standard Project</u> - Default project type that will apply to most Capital projects. Performance Contract -Applies to Guaranteed Energy Savings Performance Contracts <u>Foundation Projects</u> - Applies primarily to UNC System projects that are designed/constructed by a foundation but must be reviewed by SCO

### NON-CODE-ITEM PROJECT TYPES

Non-Code-Item Projects - Projects that do not go through the normal State authorization process, such as county funded projects at Community Colleges, or projects completed with operating funds. This will also be used for reporting small project HUB information. May have code review. An Estimated Project Completion date, Funding Source, and Fiscal Year Funded must be entered. These fields appear for entry only when the Non-Code-Item type is selected. Example: Electrical

<u>Non-Code-Item (HUB Only)</u> – Small Non-Code-Item projects that do not require a design contract, package or code review. Example: Painting

### HUB DECISION TREE



### HUB ONLY PROJECT TYPE

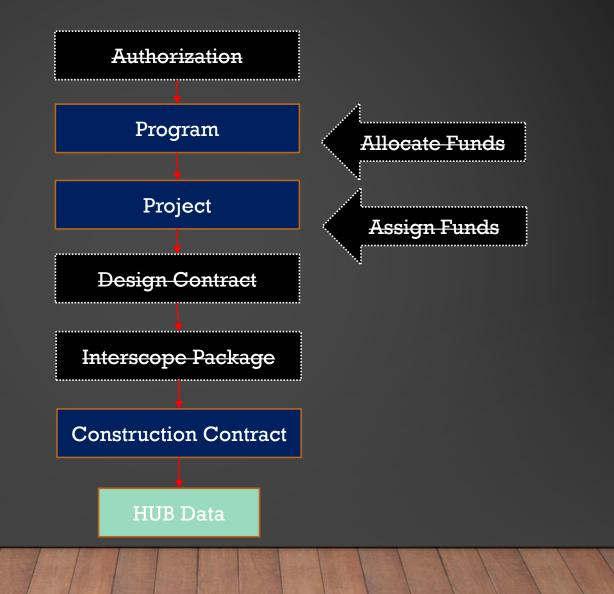
HUB Only projects are inherently Non-Code-Item projects.

There are no fund assignments or financial controls.

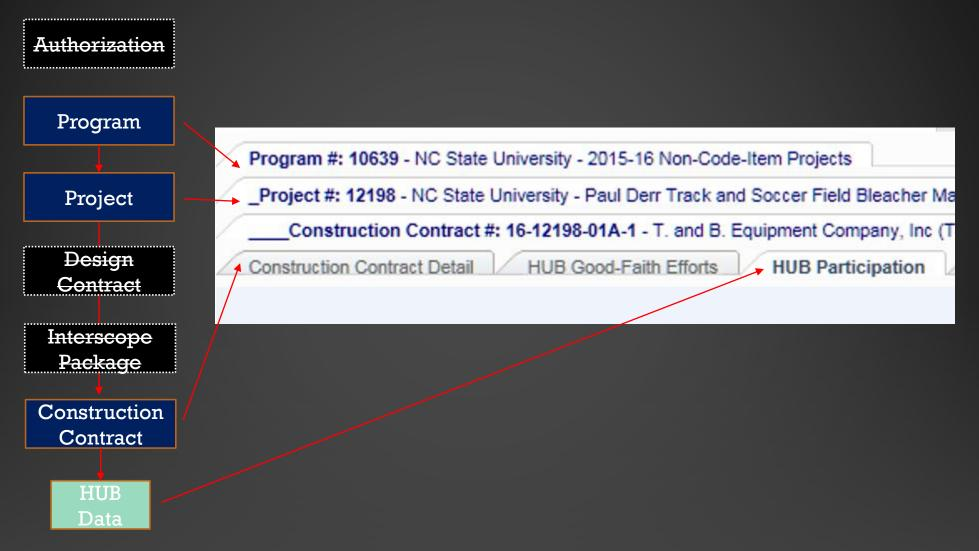
HUB Only projects do not have a design contract or Interscope package.

HUB Only Construction contracts may not exceed \$300,000

### HUB ONLY PROJECT TYPE



### HUB ONLY PROJECT TYPE



# CONTACT INFORMATION



LEAANNE HAHNEL

919-807-4109

INTERSCOPE@DOA.NC.GOV

https://ncadmin.nc.gov/businesses/construction

### **BEGIN HANDS ON TRAINING...**



Interscope Support is available by emailing: <a href="mailto:interscope@doa.nc.gov">interscope@doa.nc.gov</a> or by calling SCO at 919-807-4100.

# INTERSCOPE + TRAINING

STATE CONSTRUCTION OFFICE

LEAANNE HAHNEL

